



### Capital Programs Include:

Water Infrastructure Improvement Act

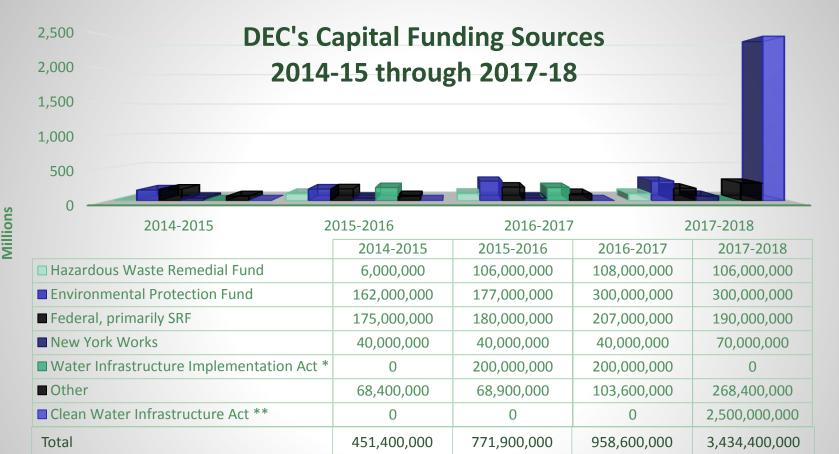
Clean Water Infrastructure Act

Hazardous Waste Remedial Fund (State Superfund)

Environmental Protection Fund

**NY Works** 





<sup>\* 3</sup> year program originally funded at \$200 M and doubled to \$400 M; funding to be extended

<sup>\*\*</sup> over 5 years





# Wastewater Infrastructure Needs

A 2008 report showed a need of \$36 B over 20 years for wastewater infrastructure



Clean Water Infrastructure Act Funding - 5 Years	\$2.5 B
PROJECT	2017
Water Infrastructure Improvement Act	\$1 B
Inter-municipal Water Infrastructure Grant	\$150 M
Water Quality Improvement Projects	\$245 M
Green Infrastructure	\$50 M
Land Acquisition	\$110 M
State Superfund, and Solid Waste Mitigation and Drinking Water Response	\$130 M
Lead Drinking Water Line Replacement	\$20 M
NYC Watershed	\$200 M
Septic and Cesspool Replacement	\$75 M
Water Infrastructure Emergency Loan Fund	\$10 M
Municipal Water Quality Infrastructure Programs	\$100 M
IT Systems Upgrades	\$10 M





### Program Purpose

Identify and characterize suspected sites

Address sites that pose a significant threat to public health or the environment



Across the State, thousands of contaminated sites have been cleaned up

Love Canal: One of the first and largest contaminated site cleanups in U.S. history

Onondaga Lake: One of the largest cleanup projects in state history; 2.2 million cubic yards removed

**Cumberland Bay:** 

Removed PCBcontaminated sediments and restored wetlands and beaches

#### **Hoosick Falls:**

Launched largest response to a contaminant in State history

Northrup-Grumman Bethpage Facility:

Addressing deep groundwater contamination plume

**New York City Landfills:** 

Closed landfills are being converted into open spaces



### **Superfund Sites** Sites identified that required attention 2,599 1,813 Sites cleaned up or not requiring further action Sites with cleanup underway 786 Class 2 sites (i.e., significant threat site) requiring 444 thorough investigation and cleanup

### **Program Financing**

Fees and General Fund

1982-1986

EQ Bond Act

1986

State Superfund Refinancing

2003, 2015

2015 reauthorization for 10 years at \$1B

Clean Water Infrastructure Act

2017

CWIA includes up to \$130M for State Superfund, including mitigation and remediation of contaminated drinking water

#### **Recovered Costs**

Over \$350M recovered from responsible parties

Billions spent by responsible parties addressing sites

State has executed about 1,500 consent orders with responsible parties

Federal Superfund Program provides funding for some sites





# Future of the Program

Identifying impact of emerging contaminants in drinking water

Water Quality Rapid
Response Team investigates
and takes corrective action





### **Environmental Protection Fund**

	2016-2017	2017-2018
Solid Waste	\$34.8 M	\$40.8 M
Parks and Recreation	\$81.5 M	\$86.2 M
Open Space	\$161.6 M	\$154.4 M
Climate Change	\$22 M	\$18.9 M
Total EPF	\$300 M	\$300 M





### **NY Works Funding**

Adventure NY

Fish Hatcheries

Dams and Flood Control

**Coastal Projects** 

Well Plugging

Facility Improvements

e-Business

Marine



# Total Allocations for NY Works

NYW I: \$101M

NYW II: \$40m

NYW III: \$40m

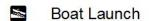
NYW IV: \$40m

NYW V: \$40m

NYW VI: \$70m



DEC manages a total of 4.8 million acres of land throughout New York State

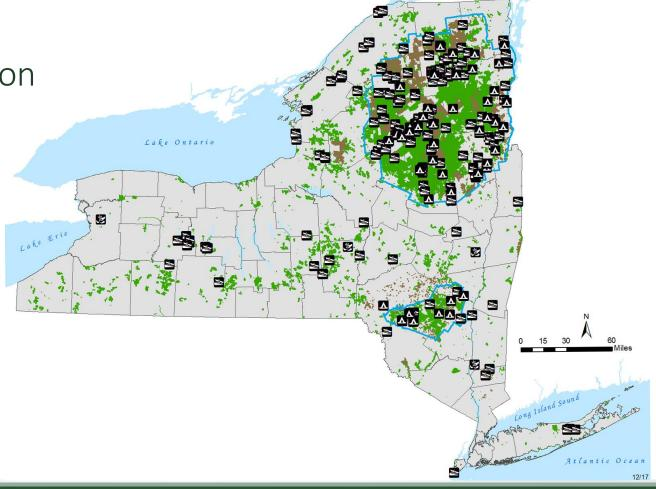


**▲** Campground

Education Center

DEC Land

Conservation Easement







#### Adventure NY

Launched in 2017 budget, a multi-year initiative:

Expand access to healthy, active outdoor recreation

Connect people with nature and the outdoors

Protect New York's natural resources

Boost local economies

### Adventure NY Current Projects

2017 Improvements:

Five Rivers Environmental Education Center

**Frontier Town** 

Kenneth L. Wilson Campground

Meacham Lake Campground

North/South Lake Campground

Salmon River Fish Hatchery



## Salmon River Fish Hatchery

2017 Improvements:

New live fish displays

Revitalized public areas

Signage and interpretive displays

Second phase scheduled 2018





### Fish Hatchery Needs

13 Hatcheries Statewide

Invest in critically needed infrastructure repairs and upgrades

Install state-of-the-art water recirculation system and predator exclusion structures

Replace outdated alarm systems with modern, web-based systems

Install efficient renewable energy systems



# Adventure NY: FY 2017-2018 Remaining Projects

New or upgraded boat launches at popular areas:

- Oneida Lake
  - Lake Bonaparte
- •Chautauqua Lake/Bemus Point
- First public boat launch on Otisco Lake

Accessible fishing piers and docks

- Nutten Hook
- Chautauqua Lake/Bemus Point

Wildlife Management Area (WMA) improvements

- Deer Creek Marsh
- High Tor
- Frontier Town



### Dams

DEC manages 625 dams statewide; 215 are identified low, medium or high hazard.

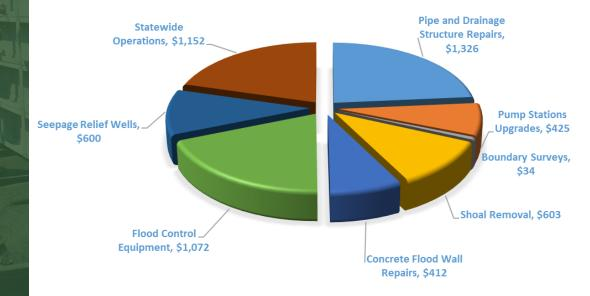
NYW Funding Allocation: \$33 M



### **Flood Control**

DEC manages flood control structures around the State, protecting thousands of people

#### FLOOD CONTROL NEW YORK WORKS 6 (\$1,000)



#### **Flood Control**

#### **DEC** manages:

15 miles of concrete walls

80 miles of levees

145 miles of improved channel

18 pumping stations

41 closure structures

575 drainage structures

Numerous ponding areas

NYW Funding Allocation: \$70.7 M



# Coastal Projects

NYW Funding Allocation: \$20.7 M



### Well Plugging

NYW Funding Allocation: \$10 M (900 wells)

Approximately 2,400 wells classified as orphan or abandoned





## Thank you

COMMISSIONER BASIL SEGGOS