

# 2010-11 Executive Budget

## **Overview**

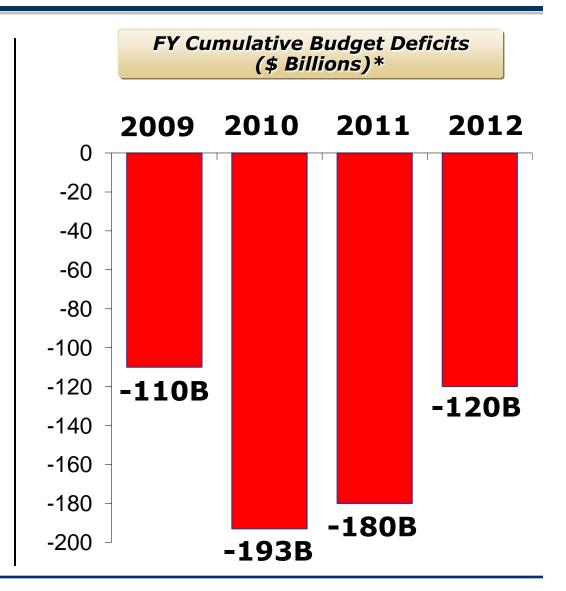
- Current Economic and Fiscal Situation
- 2010-11 Executive Budget Overview
- Eliminating the Budget Deficit
- Long-term Reforms



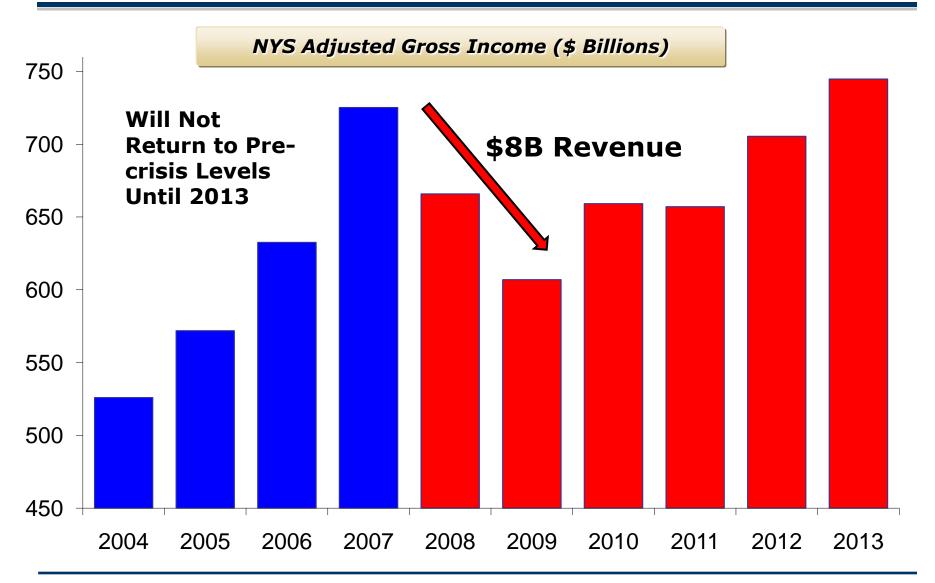
# **Current Economic and Fiscal Situation**

# **National Context**

- At this point, 41
   states face FY11
   deficits estimated
   to exceed \$180B
- 2010-11 Executive Budget does not assume extension of stimulus funding

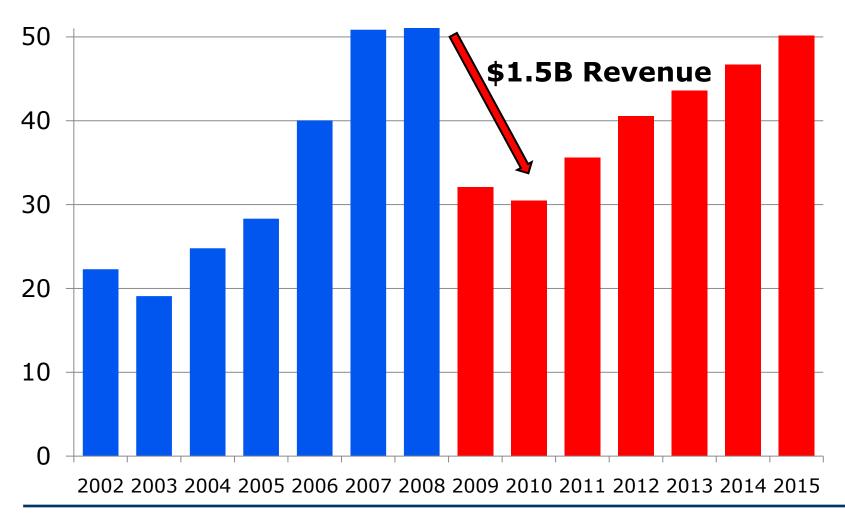


# **Recovery Will Take Years**

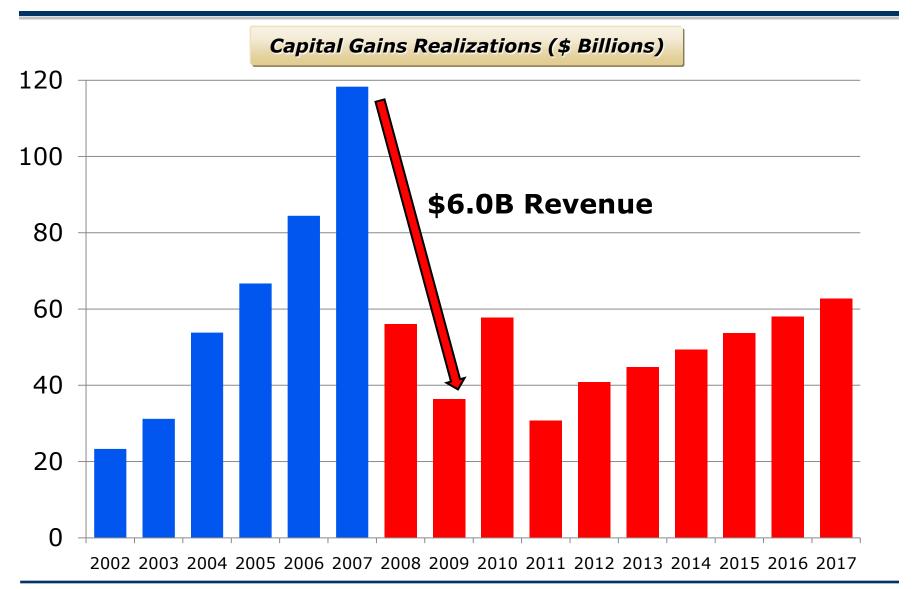


# **Recovery Will Take Years**

#### Wall Street Bonuses (\$ Billions)

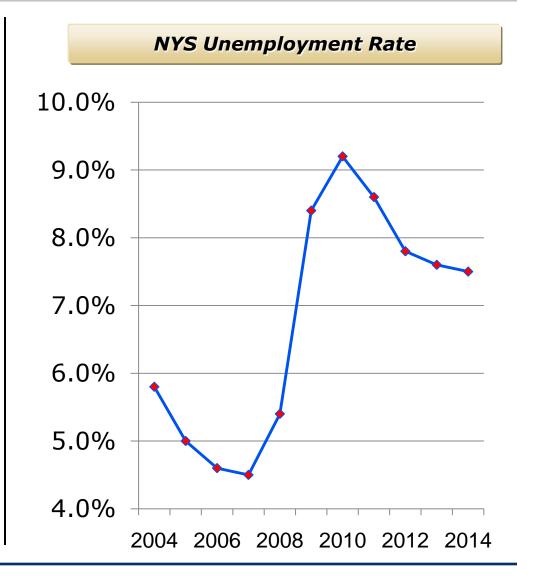


# **Recovery Will Take Years**



# **Continued High Unemployment**

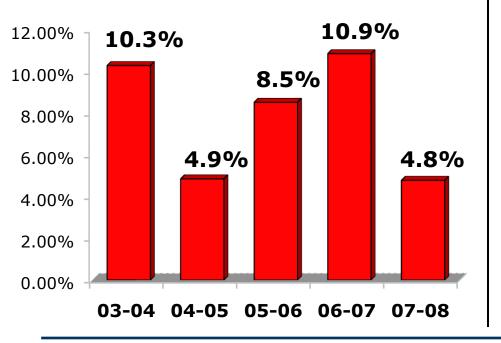
- Unemployment rate above 8% through 2011
- Unemployment rate above 7% through 2014
- New York has lost 229,000 jobs since the start of the downturn.
   It will take until 2014 to reach prior levels of employment at previous peak



# **Unsustainable Spending**

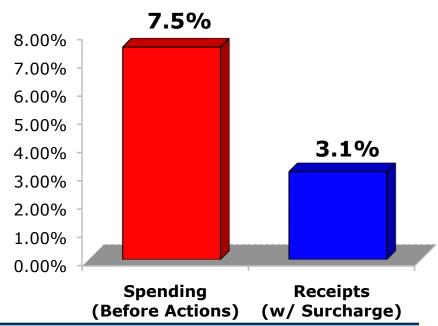
State Operating Funds Growth
Prior to 2008-09

7.9% Average Increase Prior to Gov. Paterson Taking Office



Projected During Financial Plan Period (09-10 to 13-14)

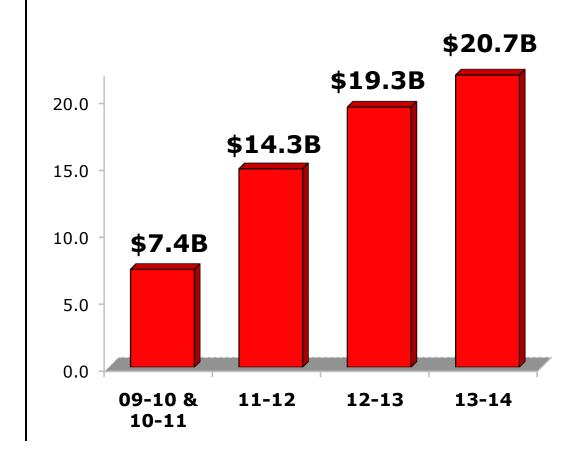
Next 5 Years, Spending
Projected to Exceed
Revenue by \$61B



## **Current Fiscal Situation**

- 09-10 DRP left \$500M deficit unsolved
- Combined with \$6.9B 10-11 deficit, imbalance of \$7.4B
- \$7.4B deficit
   addressed
   comprehensively in
   10-11 fiscal year
- Structural imbalance: \$61B





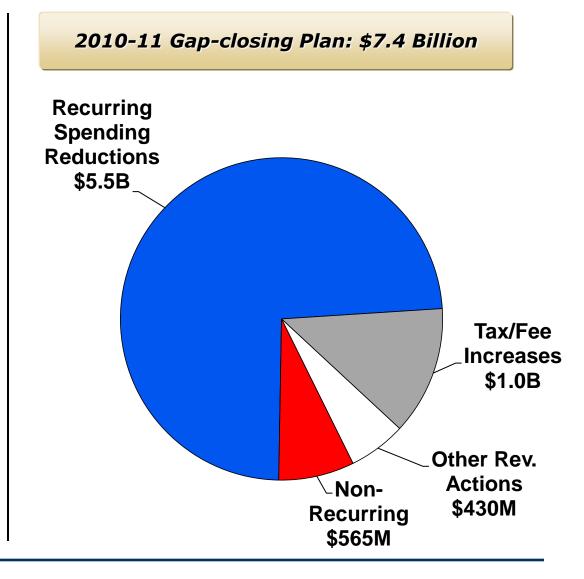


# **Guiding Principles**

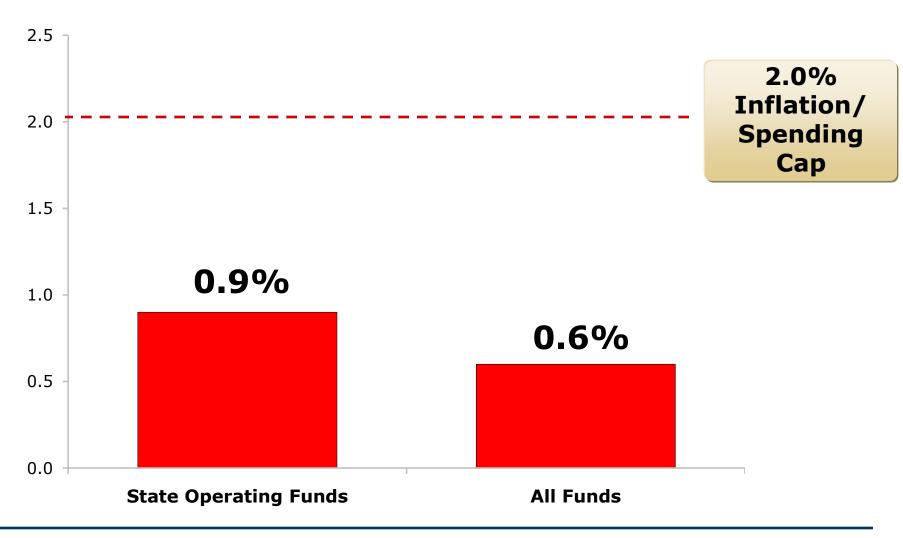
- 1. Substantial, recurring spending reductions, every area of the budget, eliminate deficit
- 2. Critical reforms, build toward long-term economic and fiscal recovery

# Overview of \$7.4B Gap-closing Plan

- Recurring Actions:92% of plan
- Recurring
  Spending Cuts:
  74% of plan
- Taxes/Fees: Less than 14% of the plan. Offset deeper cuts to health care
- Plan cuts structural deficit in half



# **Spending Growth Below Inflation/Spending Cap**



# **Extraordinary Growth in Fixed Costs**

# Past obligations, large increases in fixed costs

- Short-sighted debt restructuring (Dedicated Highway Bridge Trust Fund, 2005)
- Debt for past capital spending
- Fringe benefit includes 33% incr. in pension costs

Category	Dollar Change	%
State Op. Funds	<u>\$745M</u>	<u>0.9%</u>
Debt Service	\$844M	17.1%
Fringe Benefits	\$437M	9.9%
State Agencies	(\$453M)	(2.8%)
Local Assist.	(\$83M)	(0.2%)

# **Address Growing Fixed Costs**

# 1. Tier V – Pension Reform

\$35B in savings over next 30 years

# 2. Capital/Debt Reduction Plan

 Reduce \$1.8B in planned capital/debt over next five years



### **Cutting the Bureaucracy, Taxpayer Accountability**

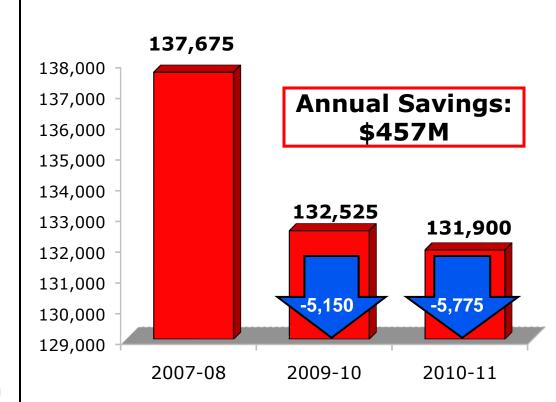
In 2008-09 and 2009-10, total of \$1.5B in State agency cuts

2010-11 Exec. Budget additional \$1B agency savings, brings total to \$2.5B

#### New actions:

- Further across-the-board cut: \$500M
- Save \$250M from negotiated workforce actions
  - Non-union M/C salary increase (4%) rescinded for 2nd consecutive year
- Smarter, smaller, less costly government, shared services, Office of Taxpayer Accountability
- Right-size underutilized youth facilities and prisons
- Smaller Executive workforce, will be down 5,775 from 2008 to 2011

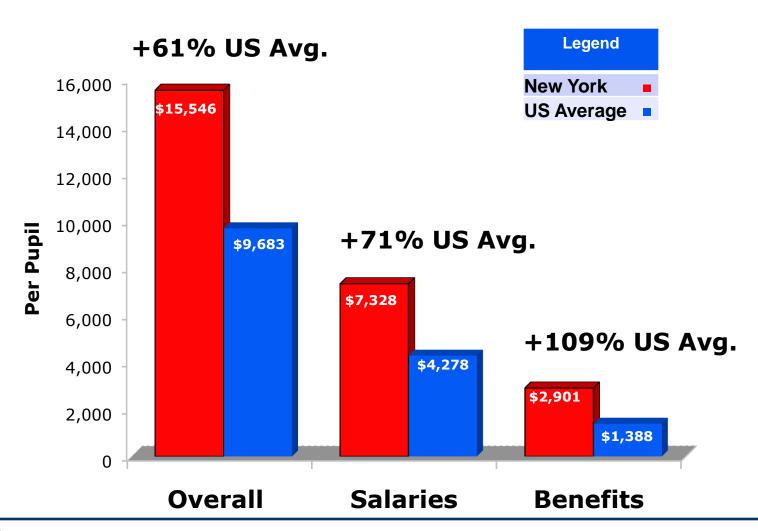
#### Workforce Subject to Gubernatorial Management





# **School Aid**

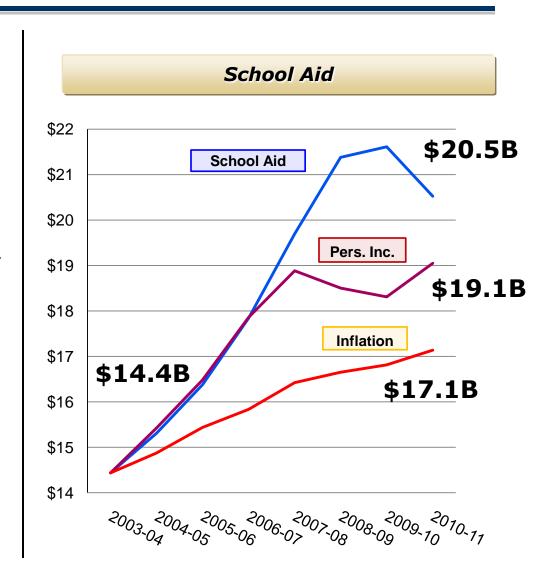
# **New York School Spending**



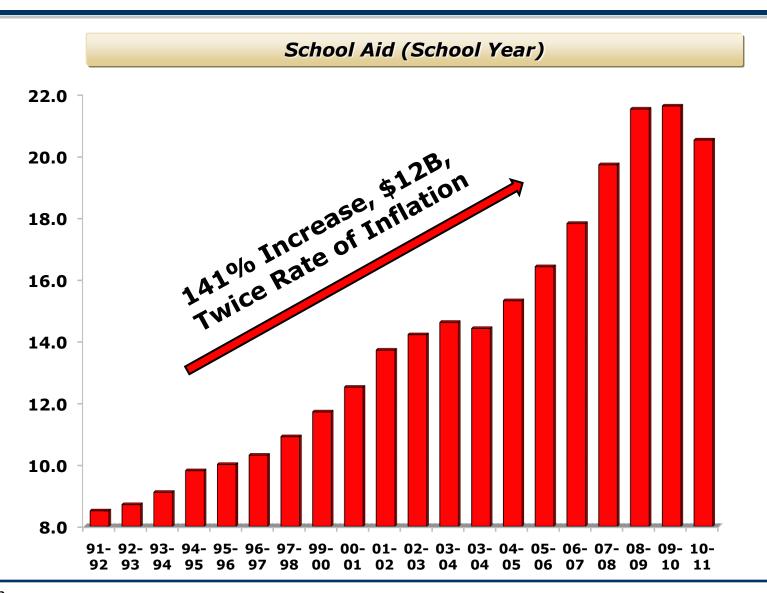
-20-

# **School Aid Savings Plan**

- School Aid reduction, \$1.1B(5%) from prior year
- \$20.5B still represents:
  - \$6.1B (42%) incr. from 03-04
  - \$3.4B above inflation from 03-04
- Extend Foundation Aid phase-in from 7 years to 10 years, maintain current-year levels for additional year
  - Maintain commitment, but past rate of increase not sustainable with projected structural deficit

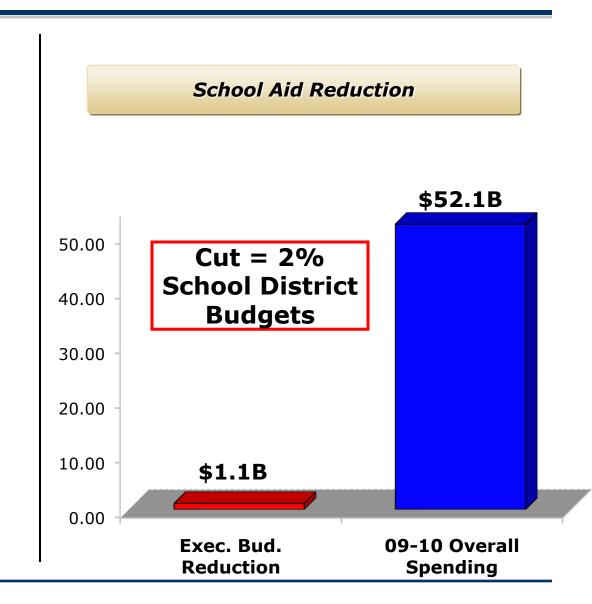


### **School Aid in Historical Perspective**



# **School Aid Reduction in Context**

- Year-to-year cut represents 2% of statewide school district spending (State + Local)
- School districts have \$1.5B in reported undesignated reserves
- Mandate reform agenda, full Wicks repeal for school districts



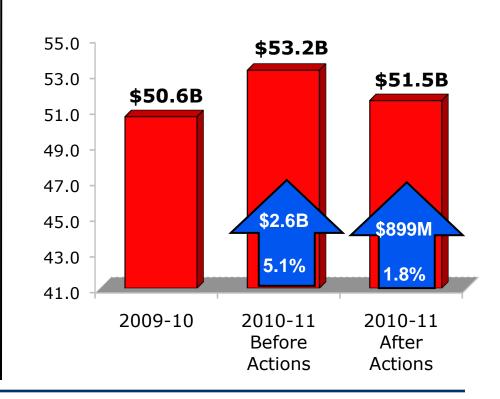


# **Health Care**

## **Medicaid and Health Care Overview**

- \$1.9B Gap-closing Plan
  - \$1.0B in savings
  - \$923M taxes and assessments, revenues prevent deeper cuts to health care
- Reduces growth in Medicaid program
- Caseload projected to increase by over 400,000 (10%) in 10-11

#### **Total Medicaid Spending**

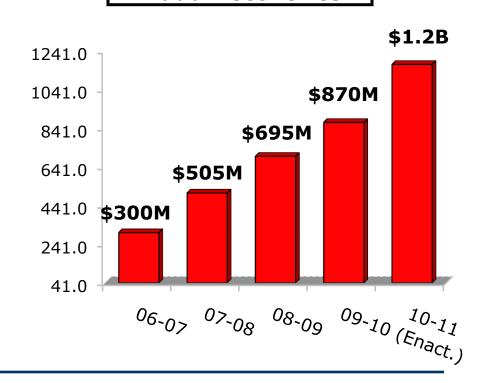


# **Cracking Down on Medicaid Fraud**

- Increase fraud recovery target by \$300M from 2009-10 Enacted Budget levels
  - New civil penalties
  - Increased collaboration with other agencies: Tax Dept, DOL, and others to root out fraud and abuse
- Will reach record levels of \$1.2 billion in 2010-11

**Medicaid Fraud Recoveries** 

Record Medicaid Fraud Recoveries



## A Healthier New York

- These taxes will save lives, lower health care costs
- Revenue dedicated to health care. Prevents deeper cuts to health care.

#### ■ Increase Cigarette Tax

- Reduce cigarette use by 14 percent
- Prevent 100,000 kids from smoking, 50,000 adult smokers quit

#### ■ Tax Sugared Beverages

 Reduce consumption of unhealthy beverages by 15 percent

	Smoking	Obesity
Deaths Per Year	400,000 (25,000 NYS)	112,000
Annual Cost to NY Health Care	\$8.2 Billion	\$7.6 Billion
Health Risks	Heart Disease, Lung Cancer, Obstructive Lung Disease, Aneurysm, Stroke	Heart Disease, Diabetes, High Blood Pressure, High Cholesterol, Stroke

# **Preventing Tax Evasion**

- Address issue of tax evasion. Ensure that cigarette tax prevents smoking, improves health care
- Department of Taxation and Finance (DTF) will rescind Advisory Opinion of forbearance on sale of unstamped products to Indian reservations
- DTF will promulgate regulations for public comment will take six months
- Allows State to seek lifting of injunction that prevents enforcement of law prohibiting sale of unstamped cigarettes
- Budget does not rely on these revenues to close gap. Regulations will take six months



# **Difficult Choices**

## **Difficult Choices**

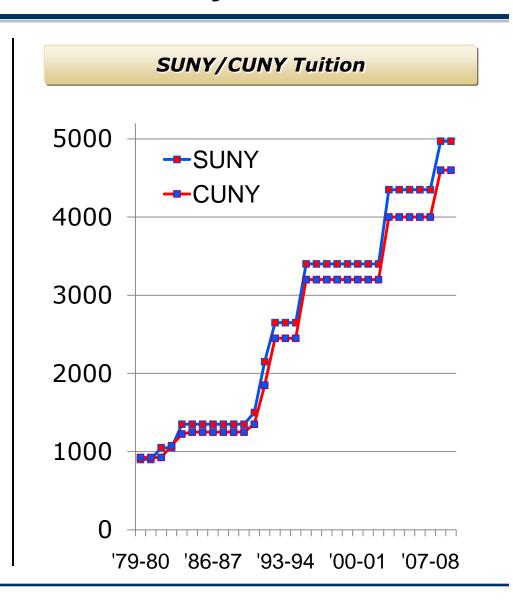
- \$79M cut to the Environmental Protection Fund from 09-10 Enacted Budget, includes moratorium on land acquisition
- Eliminate NYC AIM, targeted AIM reduction to other municipalities
- \$75 cut to each TAP award
- Cut to Community College Base Aid (\$56M)
- Delay implementation of Public Assistance grant increase
- Cuts to homeless programs, supportive housing, other TANF programs (\$69M)



# **Key Reforms**

# **Current SUNY/CUNY Tuition System**

- Tuition tied up in State budget process
- Tuition hiked sporadically, used to help address budget deficits
- Attend college during good economic times
  - No tuition increase
- Attend college during a recession
  - Tuition increase



# **Higher Education Reforms**

#### Rational Tuition: Predictable and Fair for Families

- Move tuition outside budget process
- SUNY/CUNY effectively determine tuition, based on higher ed. inflation
- Differential tuition based on each campus' unique strengths

## Reduce Burdensome and Costly Overregulation

- Greater freedom related to procurement, land use, construction
- Flexibility for SUNY/CUNY. Adapt and thrive in innovation economy. Better able to capitalize on public private partnerships
- SUNY estimate: Reforms will create more than 2,200 faculty positions, 7,000 staff positions, 43,000 construction jobs

# **Mandate Reform Agenda**

# Relief for Property Taxpayers, Local Governments

Prevent New Unfunded Mandates

- 4-year MandateMoratorium
- New Regulatory Review Process, State Ed. Dept., Judiciary

Reform Existing Mandates

- Over 100 Mandate Reform Initiatives (\$1B over 3 Years)
- Repeal Wicks Law School Districts (\$200M Capital)

# **Bold Steps to a New Economy**


### Excelsior Jobs Program

- Targeted to strategic industries. Demands accountability.
   Companies must Create Jobs
- New Technology Seed Fund (\$25M)
  - Bring cutting-edge research to market, **Create Jobs**
- Small Business Revolving Loan Fund (\$25M)
  - Access to credit, small businesses can expand and Create Jobs
- Innovation Economy Matching Grants (\$100M over 5 Years)
  - Promote research innovations that will Create Jobs

# Path to Property Tax Relief/Structural Balance

FY	Cuts Req. by Cap	Deficit	Surplus	Avg. Prop. Tax Relief	# Recipients
11-12	\$8.4B	(\$6.3B)	\$2.1B	\$1,000-1,200	
12-13	\$12.2B	(\$10.5B)	\$1.7B	\$1,000-1,100	More than One Million
13-14	\$15.4B	(\$12.2B)	\$3.2B	\$1,000-1,400	

Hold Spending to Inflation Cap



Surplus



Progressive Circuit-breaker

# **Further Executive Budget Information**

## E-budget Initiative

- Eliminate full printed copy of Budget Books. Saves \$75,000 and 5.5 million sheets of paper annually
- Continue to print summary briefing materials for legislators and press

# Continued Transparency

- More information than ever. Thousands of pages available on DOB's website (<u>www.budget.state.ny.us</u>)
- Budget books, legislation, briefing materials, detailed lists of gap-closing actions, additional documents are online



2010-11 Executive Budget



2010-11 Executive Budget



2010-11 Executive Budget



2010-11 Executive Budget